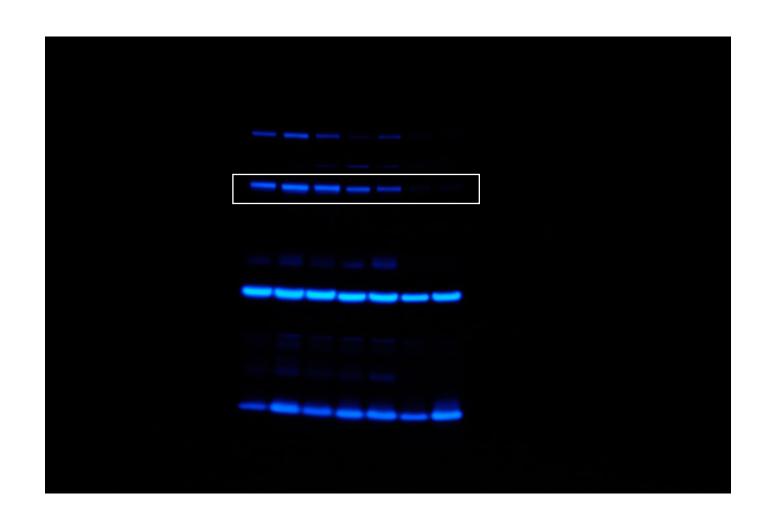

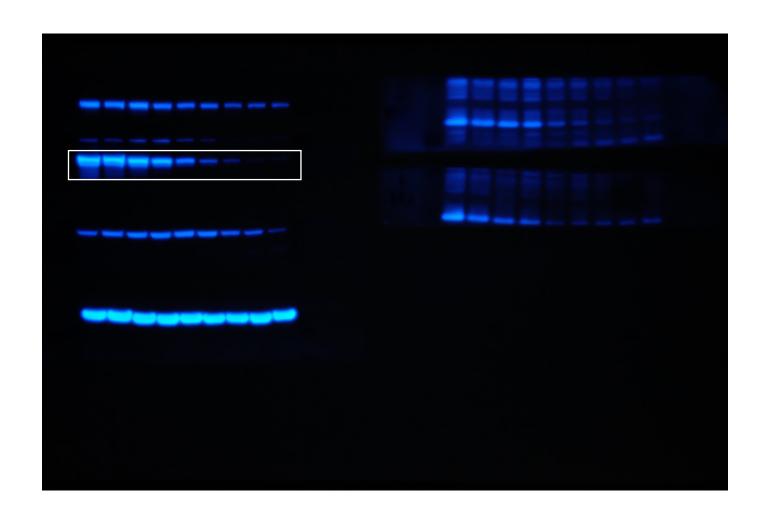
#### Full unedited gel for Figure 1A, Ezh2



#### Full unedited gel for Figure 1A, β-actin




### Full unedited gel for Figure 1B, Ezh2




#### Full unedited gel for Figure 1B, β-actin



#### Full unedited gel for Figure 1C, Ezh2




#### Full unedited gel for Figure 1C, Gapdh



### Full unedited gel for Figure 2G, Ezh2




#### Full unedited gel for Figure 2G, β-actin



### Full unedited gel for Figure 2G, H3K27me3




### Full unedited gel for Figure 2G, H3




## Full unedited gel for Supplemental Figure 1A, Ezh1




## Full unedited gel for Supplemental Figure 1A, Suz12



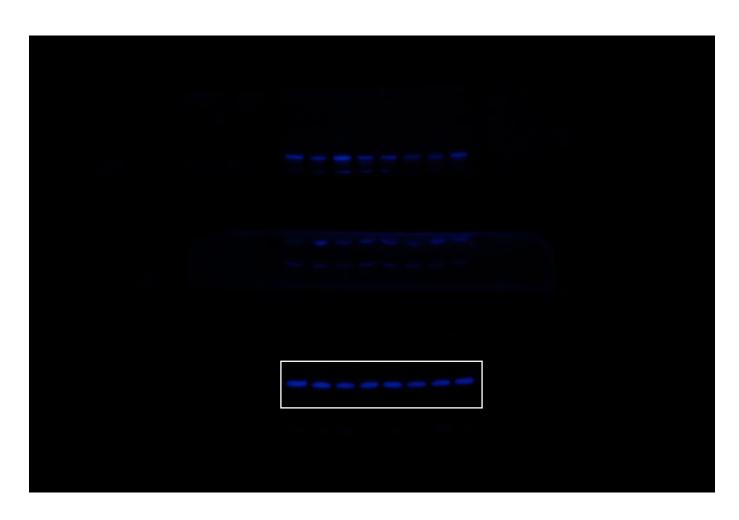
#### Full unedited gel for Supplemental Figure 1A, Eed



## Full unedited gel for Supplemental Figure 1A, Rbap46/48




# Full unedited gel for Supplemental Figure 1, Gapdh



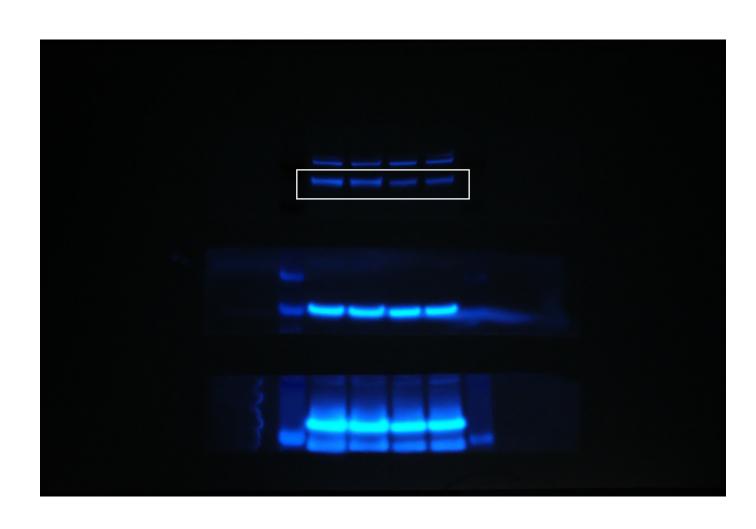
#### Full unedited gel for Supplemental Figure 1F, Ezh2




# Full unedited gel for Supplemental Figure 1F, Gapdh



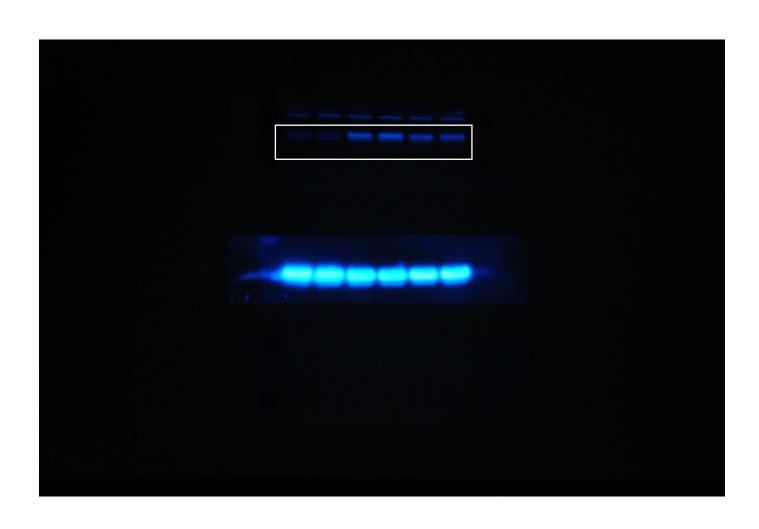
## Full unedited gel for Supplemental Figure 1G, Ezh2




# Full unedited gel for Supplemental Figure 1G, Gapdh



## Full unedited gel for Supplemental Figure 3A, Ezh2



# Full unedited gel for Supplemental Figure 3A, Gapdh



### Full unedited gel for Supplemental Figure 3B, Ezh2



# Full unedited gel for Supplemental Figure 3B, Gapdh

